

Wireless LANs

- Booming technology for short distance, high capacity communications
- Standards development started in 1989
 - based on new rules for the "ISM" bands
 - leveraged the Ethernet paradigm
- Breakthrough came in 1999 with Apple "Airport"
 - Notebooks and Price!
- Additional 455MHz of frequency space allocated at WRC 2003 – shared with C-band radars
- Widespread use
 - more than 1B devices sold since 1999

Usage

- Used mostly for indoor, short range communications "wi-fi networks"
 - At home
 - In offices, schools, hospitals
 - In factories
- Limited outdoor use in point-to-point and point-tomultipoint links
- Cloud computing and tablets will further drive volume
- Becoming an essential complement to 3G/4G

Regulatory parameters (Europe)

- 2400 2483.5MHz,
 - 100mW max, politeness required (as of 2011)
- 5150 5350MHz,
 - 200mW max, indoor only to protect ESA's EESS SLR's
- 5470 5725MHz,
 - 1000mW max, radar detection and avoidance (DFS)

Technical requirements

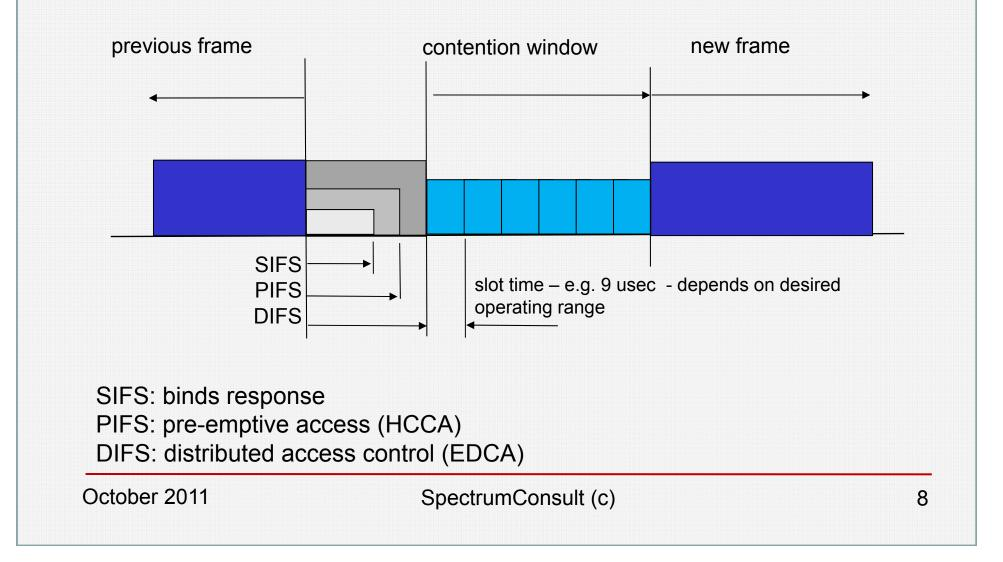
- 2.4GHz: ETSI EN 300-328
 - Power and frequency limits, methods of measurement
 - "polite spectrum access" requirements were recently added
- 5GHz: ETSI EN 301-893
 - Power and frequency limits, methods of measurement
 - DFS radar detection requirements and avoidance requirements and test methods

Wireless LANs – Industry standards

- IEEE 802.11 is the main standard
 - 11a = 5GHz, OFDM, < 54Mb/s</p>
 - 11b = 2.4GHz, DSSS, < 11Mb/s
 - 11g = 2.4GHz, OFDM, < 54Mb/s
 - 11n = 2.4GHz and 5GHz, MIMO, ~ 400 Mb/s
 - Channelization = 10, 20 and 40MHz
- All use CSMA/CA for spectrum sharing
 - Allows large numbers of devices to share same RF channel
 - "Listen before talk" avoids collisions of transmissions

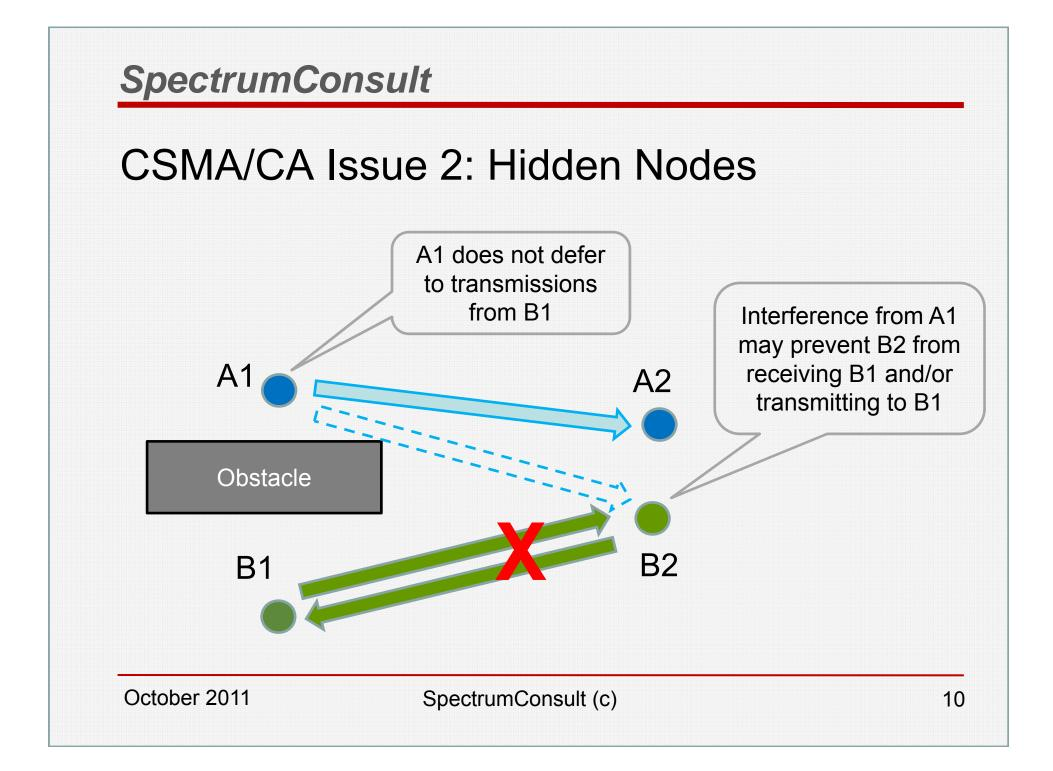
The	CSMA/C	A transmissic	on cyc	le	
	Contentie periode (CW)	Transmissieframe		Contentie periode	
Access	r Unit		ACK		_
 Is th Is m Assi Assi a Basi 	a common time b ic CW length is	threshold CCA threshold) ase , 1 slot > 9 usec		256 slots	

CSMA/CA – access differentiation



CSMA/CA Issue 1: Detection uncertainty


- Detection capability is limited by:
 - the "SNR wall": energy sensing has limitations
 - unpredictable, high exponent pathloss conditions
 - uncertainty about the victim receiver's location
- The CCA threshold is set at -84dBm(-64dBm) for a 20MHz channel
 - for own signals that is 24dB above the typical receiver noise floor
 - for non-self signals it is (44dB) above the typical receiver noise floor
- The consequence is significant interference for self and even more for non-self systems
 - reduces operating range or data rate
 - the impact increases with the density of spectrum users



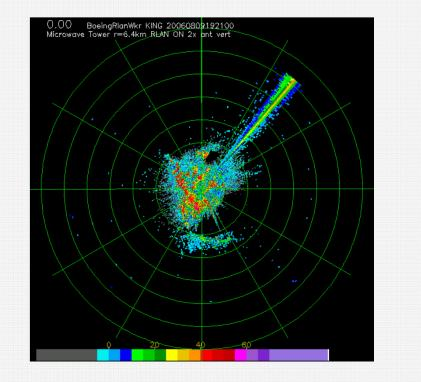
Sharing in the 5GHz band

- 5GHz is used by many "C-band" radars
 - Military, marine and meteo/windshear
 - RLANs are considered co-primary with radars but operate on a no-protection/no interference basis
- ITU-R M1652 requires protection of radars by means of DFS in license-exempt devices:
 - Test a channel for radar signals before using it
 - Detect radar pulses while using it
 - Stop using the channel if a radar is detected
 - Do not re-use the channel for 30 minutes

Impact examples



1 watt, ground based, 5km



50mW watt, airborne, 8km

Sources: EUMETNET, Boeing

DFS Basics

- The principle is "detect and avoid": if a radar signal is recognized, the RLAN must move to a frequency - known to be free of radar signals.
- Detection is required above a threshold established by extensive simulations (US NTIA, 2003) covering many different scenarios including mobile radars (ground, maritime and airborne.
- DFS performance is measured through a test regime that mimics a number of radars.
- Recently, special test provisions were added to assure adequate protection of weather radars – which have peculiar scan patterns – from large numbers of terrestrial RLANs.

DFS parameters (EN 301-893,v1.5.1)

- Detection thresholds (ref to a zero gain antenna):
 - -62dBm indoor
 - -64dBm outdoor
- Pulse width & rate:
 - >.8usec, (multiple) PRF(s) between 200 and 4000 pps
- Response time: < 200msec, leave channel completely in 10seconds
- Clear channel check: 1 minute, 10 minutes for meteo radar band (5600 – 5650MHz)

DFS Detection Modes

- Channel Availability Check: the RLAN is silent and listens for radar signals for 60 seconds (≥ 1 RPM)
 - Detection efficiency is maximum; this is done prior to making use of a channel
 - In the case of weather radars, the CAC time is 10 minutes to cover a full helical scan cycle.
 - Optional: Off-line CAC: the RLAN listens for radar signals on other channels while operating on a "free" channel
 - This takes hours but avoids the need to do a 10 minute CAC
- In Service Monitoring: the RLAN listens for radar signals in between its own transmissions
 - Detection efficiency depends on the RLAN load factor: at zero channel load, ISM detection = CAC detection

RLAN – Radar link budget

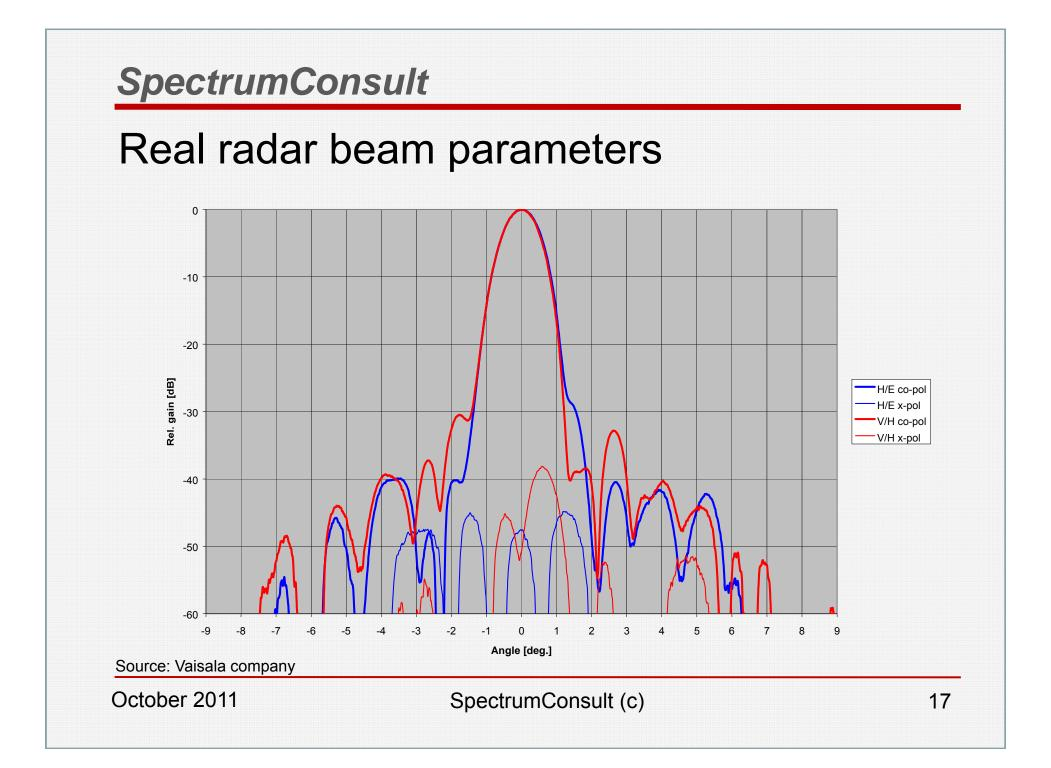
• Basic formula:

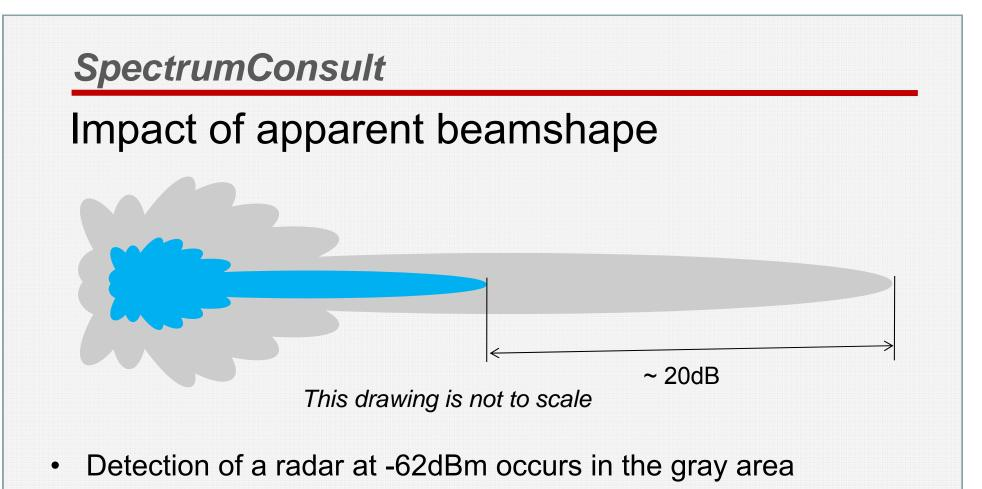
 $\mathsf{P}_{\mathsf{rad}} + (\mathsf{G}_{\mathsf{rad}} + \mathsf{G}_{\mathsf{rlan}}) - \mathsf{PL} - \mathsf{T}_{\mathsf{DFS}} \ge \mathsf{P}_{\mathsf{rlan}} + (\mathsf{G}_{\mathsf{rlan}} + \mathsf{G}_{\mathsf{rad}}) - \mathsf{R}_{\mathsf{BW}} - \mathsf{PL} - \mathsf{T}_{\mathsf{rad}}$

$$84 + (44) - PL + 62 \ge 20 + (44) - PL - 12.2 + 118$$

190 – PL ≥ 176.8 – PL

- Radar's high power density and narrow bandwidth are key factors.
- Even for low power radars, the bandwidth ratio assures that DFS will detect "before" the RLAN causes interference
- These considerations were part of the WRC2003 preparations that led to the Recommendation M.1652.

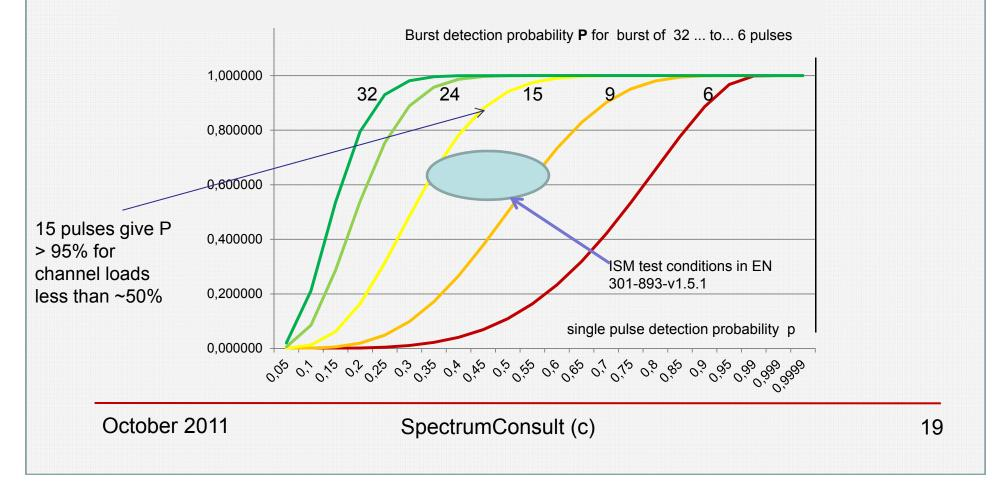




- RLAN may cause interference in the blue area
- The difference assures DFS is effective for radar protection in a wide variety of scenarios and many different radar types

Detection probability and burst length

 Detection probability P varies exponentially *) with the number of pulses received from the radar and the RLAN load factor - these curves assume a false alarm "filter" of 5 pulses.



Why DFS works

- Detection equation:
 - Radar EIRP pathloss >> WLAN threshold
- Interference equation:
 - WLAN EIRP pathloss > radar interference limit
- Protection is assured if:
 - Radar power WLAN threshold > WLAN power radar interference limit
 - Example: a 250kW radar, MUS = -100dBm, 1W WLAN
 86+64 >> 30+100 (~20dB margin)
- Within the radar's horizon, Radar EIRP pathloss >> WLAN threshold for all but small mobile radars

Practical results

- CSMA/CA is designed for short range situations at home, office, etc
 - Works very well and requires no management
 - Tolerates other technologies like Bluetooth and WiMAX but not the other way around
- "Hidden nodes" may cause low throughput or even blockage
 - Notably in outdoor networks with long distances and obstacles that shade some transmitters
 - Can be worse in case of interference
- DFS works well if implemented & tested properly
 - Even on board aircraft
- Non-RLAN technologies are adequately protected mostly due to the low power limit of RLANs (2.4GHz)

Summarizing

- Spectrum sharing features protect primary spectrum users and facilitate ease of deployment
- Spectrum sensing only works well in case of very large asymmetry in power (PFD victim >> PFD interferer)

What is "Cognitive Radio"?

- Originally proposed by Mitola (1999) in a seminal paper that emphasized autonomy and system aspects see notes below
- Taken up by the FCC in 2005. FCC 05-57A1 states that:

[Cognitive Radio is] a collection of techniques that allow flexible use of radio spectrum rather than pre-designated frequencies by using:

- Dynamic Frequency Selection = Sensing
- Location Awareness and applying:
- Transmit Power Control
- Frequency Agility
- Adaptive Modulation
- Negotiated Use

Is DFS technology "CR"?

- Yes!
 - It is autonomous
 - DFS = sensing + transmitter power control
 - Today it is the most successful implementation of the CR concept
- But....
 - DFS is effective **only** relative to high power coprimary incumbents
 - DFS is a specific solution for a specific sharing case

Other thoughts

- CR is a concept, not a technology in the same sense as Wi-Fi or Bluetooth
 - but it may very well enhance such technologies
- SDR is not necessarily CR
 - But SDR can embody a CR concept
- 802.11y Dynamic Spectrum Enablement is not necessarily CR
- In general, dynamic spectrum access (DSA) is the broader concept that contains but is not limited to CR
- Databases used for DSA may require actual sensing at the victim receiver locations and/or wide safety margins
- Different DSA techniques enable different regimes of spectrum usage and sharing; this may influence licensing policies

